03.10.2023

Amersfoort



# WMS: Altijd in ontwikkeling

**Paul Jansen** 

Senior Product Analyst

**Maximilien Sangoi** 

Senior Product Manager





# OCLC CONTACTDAG Blijvend ontwikkelen Innovatie voorbij de hype

# Welkom





Paul Jansen
Senior Product Analyst



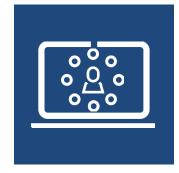
Maximilien Sangoi Senior Product Manager

## **Themes**











**Empowering Librarians** 

Transforming Workflows

Interoperable Platform

User **Engagement** 

**Community Center** 





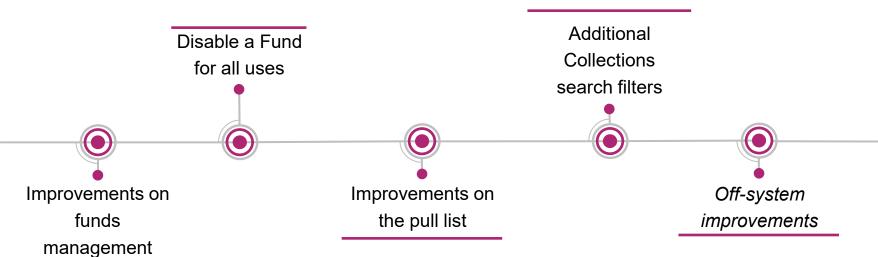
Empowering Librarians ...
... to do things better





### **EMPOWERING LIBRARIANS**

## Recently delivered

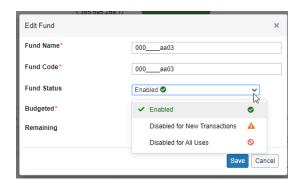


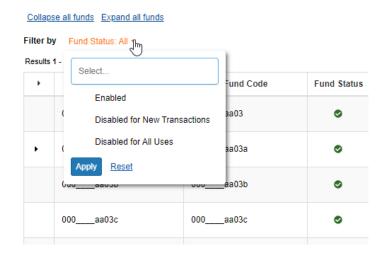




#### Improvements on the Budget/Funds Management

- Additional status on the funds
  - Hard/soft disabling of funds
- Additional filter in the budget
  - Status of the fund



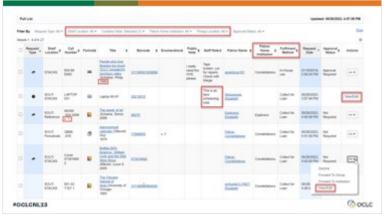






## Improvements of the Pull-list

- Pull list usability improvements
  - More data: edition; publication year; requesting patron's home institution
  - New filters: pickup location; item shelving location; patron's institution;
     presence of notes







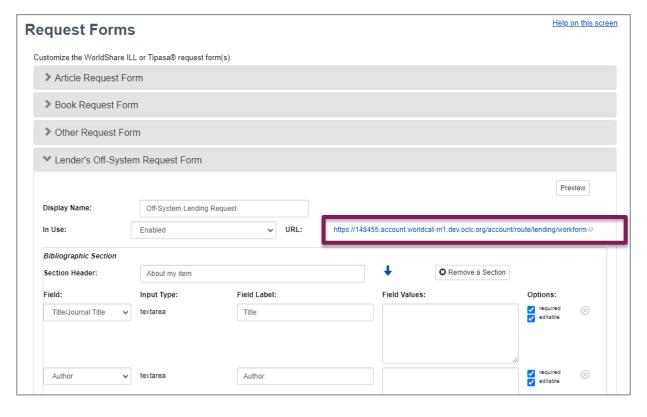
## **Off-system improvements**

- Automation can include off-system partner in the lender string (Tipasa only)
- A new off-system notification can be automatically or manually sent to the off-system partner (Tipasa only)
- Improved partner table performance:
  - The partner table in service configuration will load faster, even with a lot of partners.
  - The limit of active partners will be increased to 8,000 from 1,000.
  - Off-system lending form (Tipasa only)







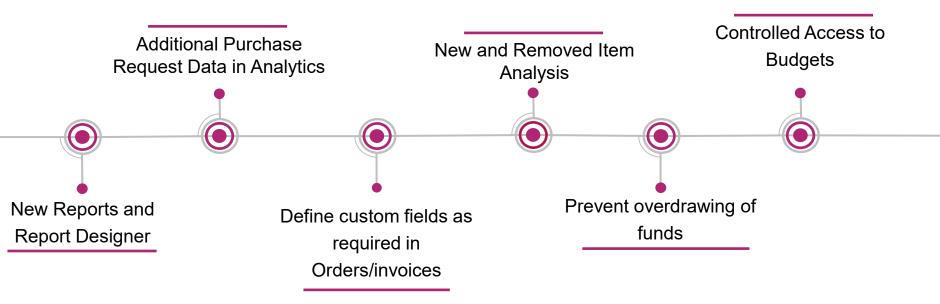






### **EMPOWERING LIBRARIANS**

## Coming next

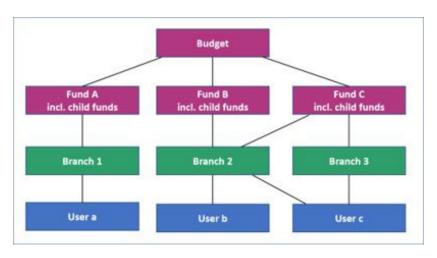






## **Controlled Access to Budgets**

 WMS Libraries need to control the access/visibility and the consumption/use of the budget funds across the different branches of the library.



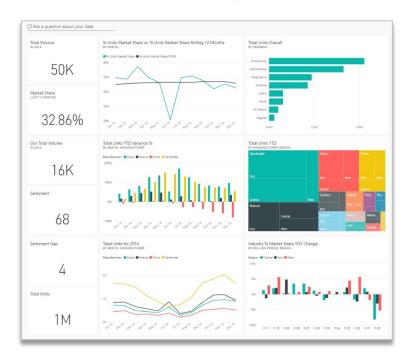
- 1 global budget and assign specific funds to specific branches.
- Assign users to one or more branches.
- A user can see and use a fund within n the budget based on their associated ed branch or branches





## **New Reports and Report Designer**

- Data access
- Easy export as .xls or .ppt
- Linked, shareable reports
- Al report assist
- Visualizations, dashboards







# Transforming Workflows for electronic resources





#### TRANSFORMING WORKFLOWS

## Recently delivered



Title Level Licensing



Support import of EDIFACT order response messages

View and edit new Purchase Request Fields



New integration settings WMS/WS-ILL/Tipasa





## **Audience-level holdings**

Set audience levels at bibliographic record or copy (Local holdings record) level:

- Display to All Users
- Display to all My Library Users
- Display to My Authenticated Users
- Display to My Library Staff

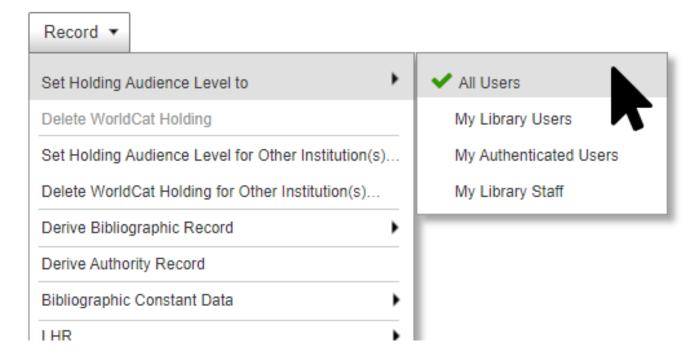


In WMS, and WS-ILL





#### Workflow: select audience level







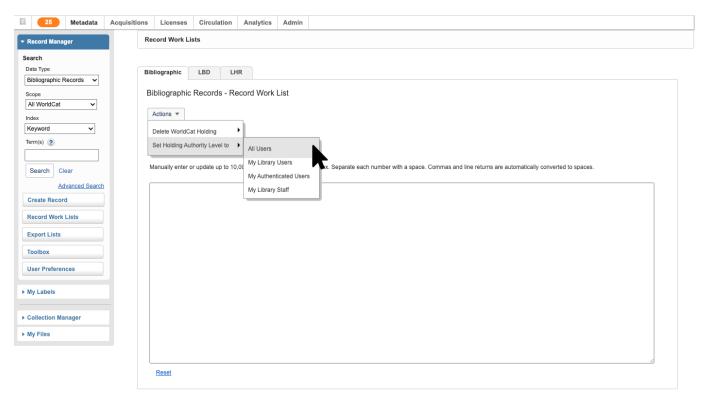
#### Workflow: update audience level at copy level

▼ LHRs (20)									
Move LHRs ▼ Set LHR Audience Level ▼ View/Edit in Text View									
You can move up to 100 LHRs to a different bibliographic record.									
Sumi	<b>Summary</b> (25/9999)								
Local holdings available.									
Build Automated Summary									
Results 1 - 10 of 20 ₽ Rows 10 ▼   < < 1 2 >>									
	Call Number	Barcode	Shared Print	Branch	Shelving Location	ILL Status	LHR Audience Level	Action	
	005.13/3	343434343	Υ	North	North Stacks 01	Supplier	All Users	/ 0	
	004.13/3	242424242		South	South Stacks 01	Supplier	My Library Users	/ 0	
	003.13/3	<u>456456465</u>		East	East Stacks 01	Supplier	All Users	/ 🖨	
	002.13/3	789789778		West	West Stacks 01	Non-Supplier	My Library Staff	/ 🖨	
	001.13/3	<u>546513215</u>		North	North Stacks 02	Supplier	All Users	/ 0	
	011.13/3	789874561		South	South Stacks 02	Supplier	My Library Users	/ 0	
	1 022 13/3	145545898	Υ	Fact	Fast Stanks 02	Non-Supplier	Mv Lihrary Users	/ 0	





#### Workflow: bulk edit audience level

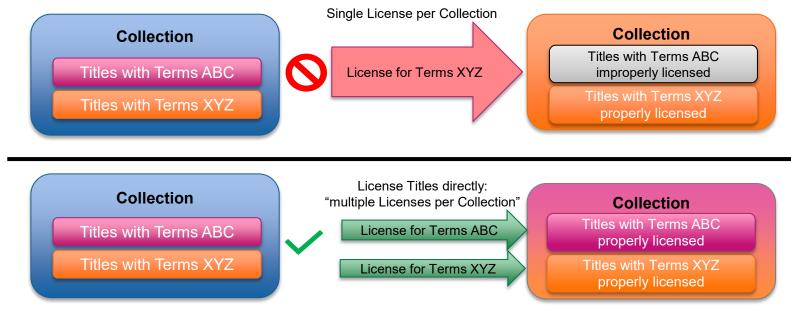






## **Title-Level Licensing**

 Add tools to allow licensing of titles, rather than entire collection.







## New integration settings: WMS/Tipasa/WS-ILL

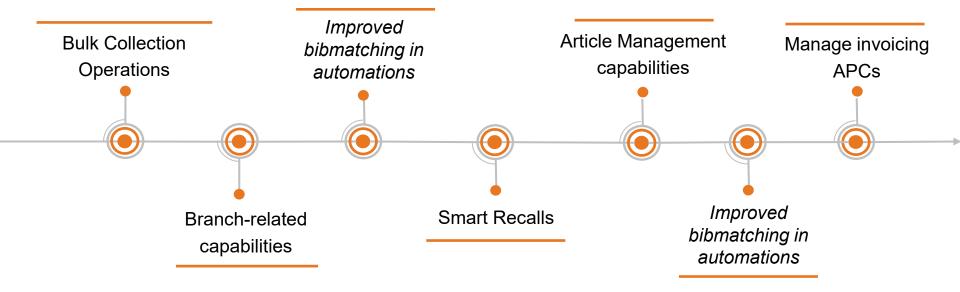
Circulation							
Enable Circulation integration  * Select your ILS	✓ On  WMS ✓						
You must select at least one functionality either in Borrowing or Lending section to successfully activate your circulation integration.							
Borrowing							
Ensure that your circulation systems policies have been updated before enabling the borrowing integration.  Update/Create circulation item record on received							
Use supplier's shipped item barcode	□ On						
Use request ID as item barcode	<b>☑</b> On						
Check in item on returned	<b>☑</b> On						
Charge patron on shipped	✓ On						
Lending							
Ensure that your circulation systems policies have been updated before enabling the lending integration.							
Check out item on shipped	<b>☑</b> On						
Check in item on check in	<b>☑</b> On						





### TRANSFORMING WORKFLOWS

## Coming next







## **Article Management**

- Work in progress
- Support for individual article ordering
  - New resource type

- Support for funding articles
  - Per article
  - APC
  - Debits funds as any other expenditure





Interoperable platform:

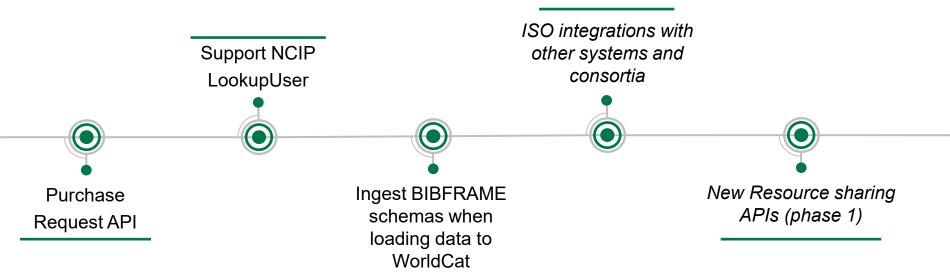
places the library system in the campus ecosystem





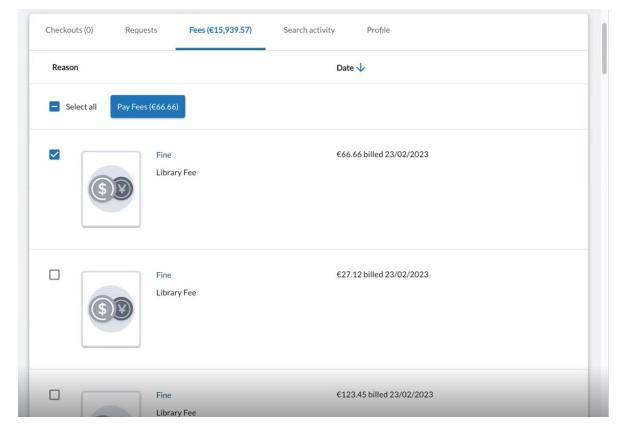
#### INTEROPERABLE PLATFORM

## Recently delivered



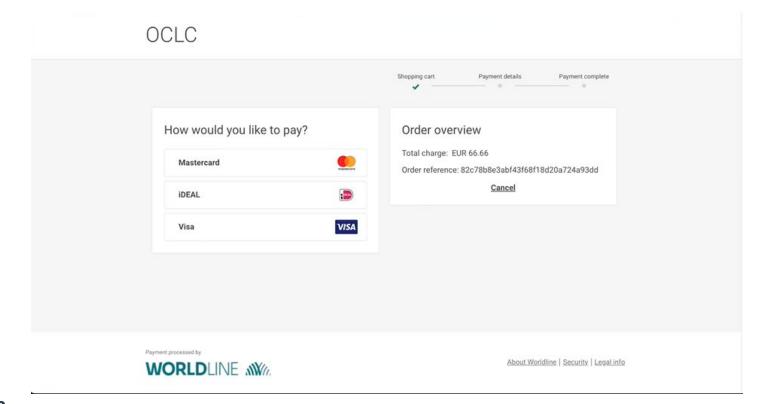






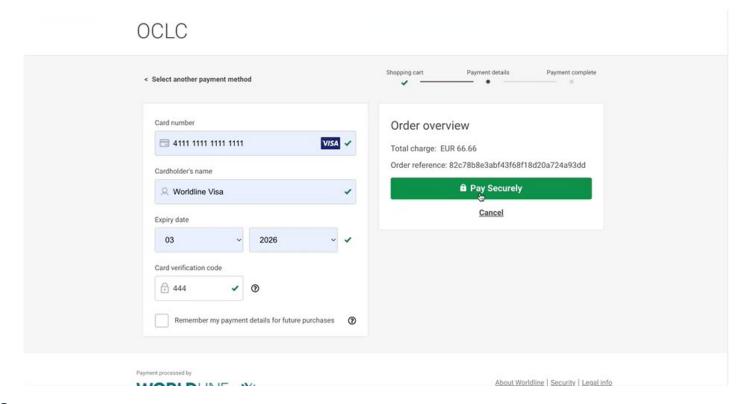








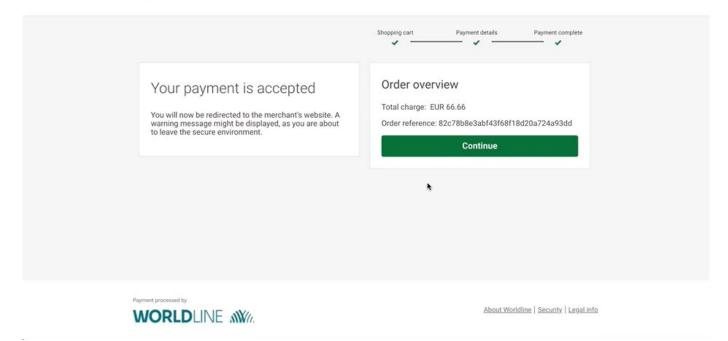








OCLC

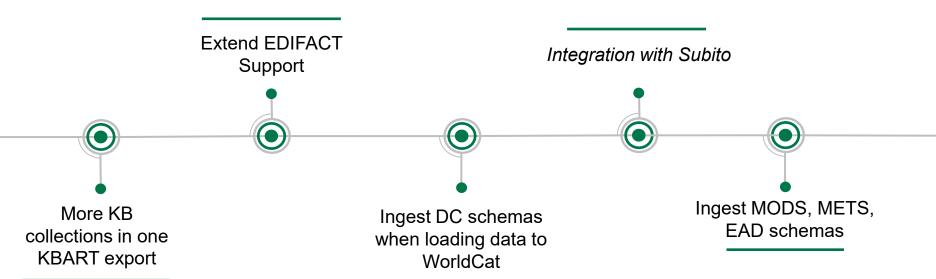




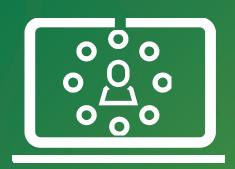


## INTEROPERABLE PLATFORM

## Coming next







# **User Engagement:**

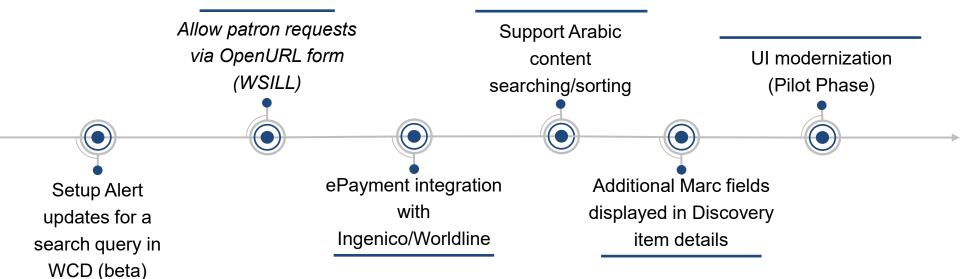
Student and faculty at the center





#### **USER ENGAGEMENT**

## Recently delivered





#### WorldShare ILL request form

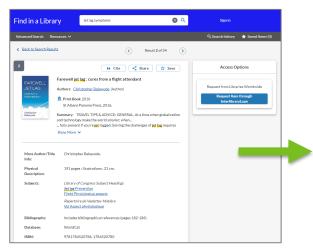
#### What's it look like?

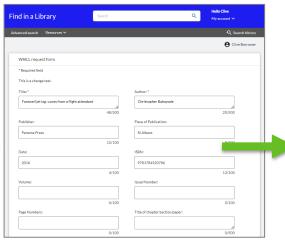


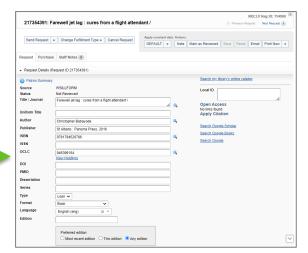
#### Catalog or database

#### Request form

#### Staff interface





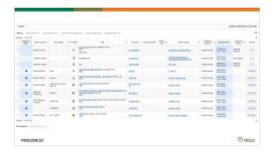


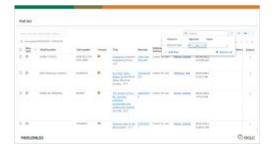




#### **UI Modernization**

- Pilot : started on July 12th
- Fresh and intuitive interface that is easier to learn and use
- Accessible experience for all
- Expanded support for globalization
- Faster delivery of new features and enhancements









## Additional MARC fields displayed in Discovery

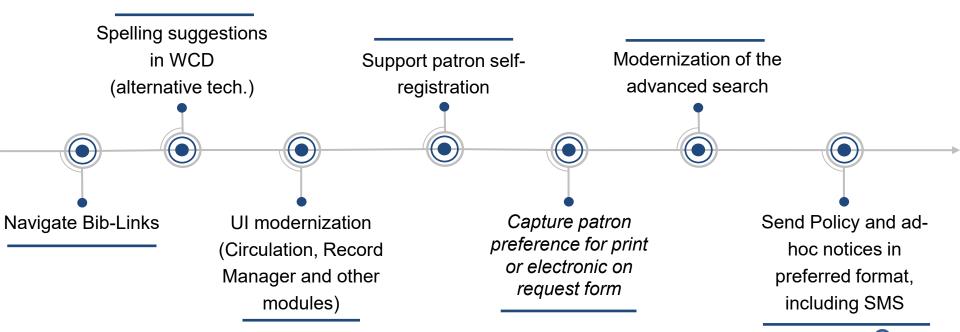
- 026 (Fingerprint Identifier),
- 340 (Physical Medium),
- 545 (Biographical or Historical Data)
- 585 (Exhibitions Note)
- Improvement on the display of the 650 (hyphens added between the subjects)





#### **USER ENGAGEMENT**

## Coming next





### **Smart Recalls**

- System will automatically issue recalls when checked-out material is requested, including selecting materials
- Patrons will not need to issue specific recall request
- Staff will not need to manually identify materials and recall them
- Patron request queues will be supported
- Due dates will be adjusted automatically, with appropriate patron communications regarding loan period adjustments

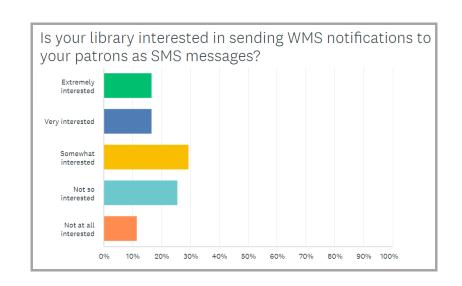




### **Next generation notices**

#### Long run project: 2023-2025

- Ad-hoc messages
- Account Overview export
- Notices history with re-send
- User format choice
- Template improvements
- Reply-to address
- SMS text message support
- One account





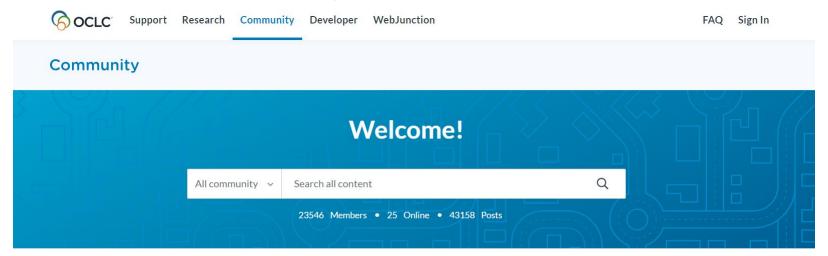


### **Community Center Update**





### **New Community Center**




Welcome to the OCLC Community Center!

The OCLC Community Center is your space to connect with community peers, collaborate, ask questions, gain insight, and share ideas to improve products.





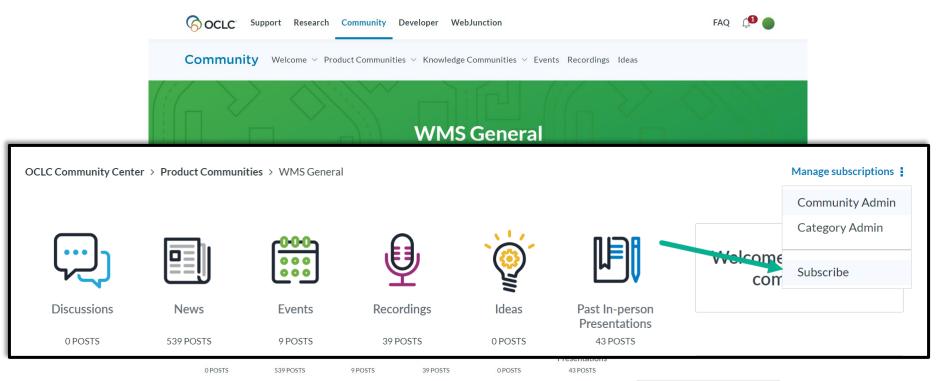
### **WMS General Community**







### WMS Community: Subscribe

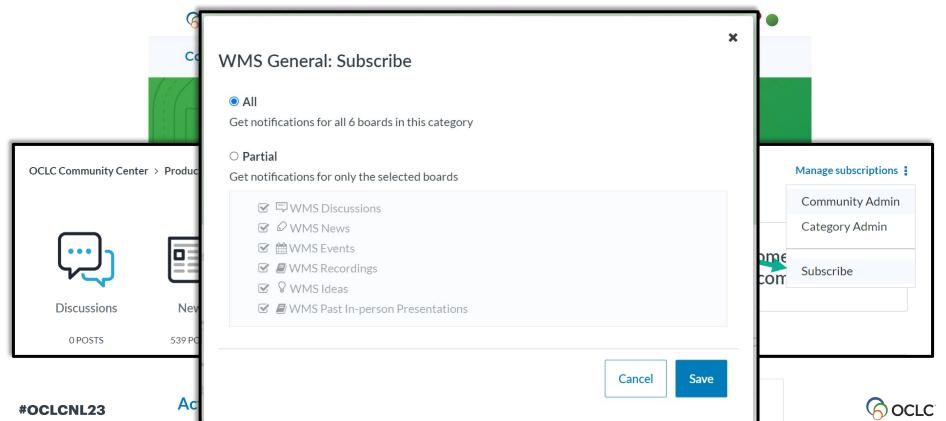




**Events** 

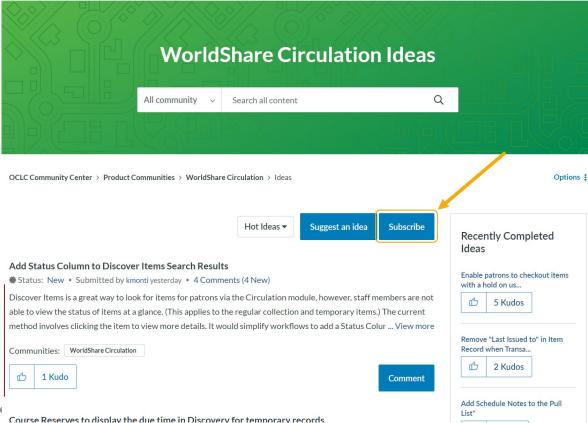


### WMS Community: Subscribe All





### Subscribe to Idea notifications



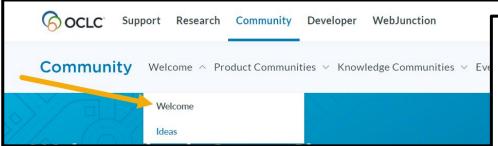
#### Stay informed about ideas

- Subscribe to be notified of new ideas, new comments, and status updates
- Review Recently Completed Ideas on the main product idea board
- Add Kudos to support ideas
- Add comments to provide more detail
- Respond to product team requests for feedback





### Welcome: Community overview



#### **New Welcome area**

- Getting started guide and other guides to making the most of new Community Center features
- Submit ideas for changes to the Community Center itself

#### Learn about badges in the Community Center

 $Badges \ are \ awarded \ to \ community \ members \ for \ many \ types \ of \ participation. \ This \ video \ provides \ a \ brief \ overview \ of \ our \ new \ community \ badges.$ 

27-Aug-2023

#### Learn about community-submitted ideas in the new Community Center

Community enhancements are now called ideas in the Community Center. The videos in this post will help you to familiarize yourself with our new community idea boards.

27-Aug-2023

#### Learn about the new subscription options in the Community Center

The new Community Center offers members more flexibility when subscribing to content. The videos in this post introduce some of the new subscription options that are available.

27-Aug-2023

#### Learn about profile and notification settings in the Community Center

The new Community Center provides many new options to customize your profile and notification settings. These videos introduce these new settings. Below you'll find videos on the following topics: How...

27-Aug-2023

#### Getting started in the Community Center

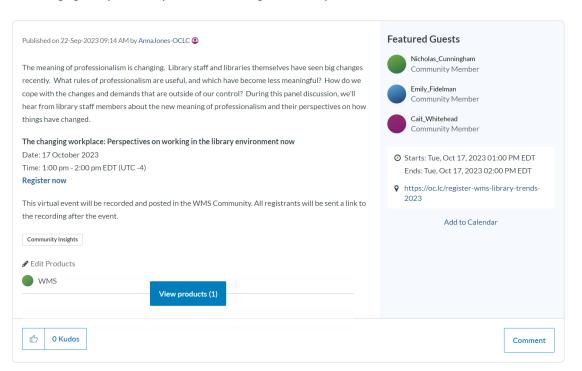
Welcome to the OCLC Community Center!

27-Aug-2023



### **WMS Library Trends series**

The changing workplace: Perspectives on working in the library environment now



#### Three-part series:

- Changing workplace –
   17 October
- Staff onboarding and training 31 October
- Advocating for your library 8 November

View all at <a href="https://oc.lc/cc-wms-events">https://oc.lc/cc-wms-events</a>



## Kennisis er om gedeeldte worden.

Paul Jansen

Senior Product Analyst jansenp@oclc.org

**Maximilien Sangoi** 

Senior Product Manager sangoim@oclc.org



# Bedankt!

